How To Create A Completely Automated And Duplicatable New Member Follow-Up System



ROADMAP TO SUCCESS V2

Visit Our Website Now!

IMPORTANT!!!

Get rid of shiny object syndrome by focusing on each step explained in this roadmap and I can guarantee that you'll run a successful and profitable online business in shortest time.

Avoid reading this guide and I predict that you won't be able to prevent shiny object syndrome resulting that you'll never reach your financial goals. This is the only quide you'll ever need!

How To Create A Completely Automated And Duplicatable New Member Follow-Up System

ALL RIGHTS RESERVED.

No part of this ebook may be reproduced or transmitted in any form what over, electronic or mechanical, including photocopying, recording, or by any informational storage or retrieval system without expressed written, dated, and signed permission from the author.

You can give away this ebook but you have no permission to sell it.

DISCLAIMER AND/OR LEGAL NOTICES

The information presented herein represents the views of the author as of the date of publication. Because of the rate with which conditions change, the author reserves the rights to alter and update his opinions based on the new conditions. This ebook is for informational purposes only and the author does not accept any responsibility for any liabilities resulting from the use of this information.

While every attempt has been made to verify the information provided here, the author and his affiliates cannot assume any responsibility for errors, inaccuracies, or omissions.

Any slights of people or organizations are unintentional.

Table of Content

| Table of Content | 3 |
|---------------------------------------|------|
| ntroduction | 4 |
| Let's get started | 7 |
| LeadsLeap | 7 |
| List Infinity | . 15 |
| MyLeadGenSecrets | .20 |
| More Secret Techniques And Strategies | 27 |
| RESOURCES | 33 |

How To Create A Completely Automated And Duplicatable New Member Follow-Up System

Introduction

Dear future proud online business owner,

I would like to thank you for downloading and reading your copy of "Roadmap to Success".

Today there are countless business opportunities online and it seems that everybody is looking for the golden key, where you only have to press one button and you become wealthy.

WARNING... if someone tells you that such a solution exists, run away as fast as you can, otherwise you'll end up as a victim of the shiny object syndrome. This will only result in you losing more valuable time and money, only to be disappointed once again.

Utilizing these available business opportunities this ebook follows one special plan and provides you step-by-step details on how you can become very successful while following this roadmap.

I chose this route because it doesn't take too much time to learn and all of the tasks can become part of your daily routine, so that you can run this business as side hustle until you reach your goal to quit your day job forever!

How To Create A Completely Automated And Duplicatable New Member Follow-Up System

I created this plan with the goal of showing you the necessary services required that will keep your monthly costs as low as possible, while enabling you to achieve the same results as if you are running this automated business with similar expensive tools that would cost you hundreds of dollars per month.

This ebook provides information about how to proceed after you have signed up for a few selected online business opportunities and **become** wealthy in less time than ever before.

If you follow every step of this guide exactly as presented, you will quickly see enormous results in the near future.

If you find something that is confusing or not explained in enough detail for you to understand, I am always here for you.

Just email me at: support@mariansweb.com

There are several things to look for while trying to find new interested people for your business programs, to ensure the success of your promotion and prevent it from becoming a flop.

You have to start using the right advertising methods, use the required tools, and **help your new members** as soon as they join the programs to achieve the same results as you.

How To Create A Completely Automated And Duplicatable New Member Follow-Up System

My goal has always been to help others who are not as experienced as I am, by using my years of studying valuable marketing books, participating in courses and tracking my promotions in detail, utilizing nearly every form of marketing tool available on the net.

To Your Incredible Success!

Marian Krajcovic https://MariansWeb.com

How To Create A Completely Automated And Duplicatable New Member Follow-Up System

Let's get started

OK now let me show you the **first recommended free tool** that is like 6 tools-in-1. It offers 6 important services that you will need for most of the online business opportunities that are presented in this roadmap and it works perfectly for the route we are following in this guide.

LeadsLeap

This company already exists since 2008 and more than 171k people are using it on a daily basis.

Here is a short list of services you can use as a free member:

- 1. Advertising
- 2. Link Tracker
- 3. Rotators
- 4. Ad Bars
- 5. Page Builder
- 6. Email Marketing (SendSteed)
- 1. Free members are allowed to post up to 3 ads at the same time. It is recommended that you create a nice looking landing page with a strong call-to-action. This feature will allow you to promote and collect leads you can follow up with, then do promos for any of your business opportunities, product launches or affiliate offers. These ads stay active for 5 days until you have to create a new one.

How To Create A Completely Automated And Duplicatable New Member Follow-Up System

The advertising module can also be used for making money by checking out ads from other members. The more ads you watch the more you earn. I don't recommend you concentrate on going this route, because it is time consuming and will take a long time until you make enough money for a satisfactory result.

Just concentrate on creating ads for your landing pages and collect leads. <u>Do not forget</u>: Check out at least 10 ads per day from other members (it takes about 1 minute in total) that will result in you reaching enough other people who check out your ads.

Below is an example of one of the 3 available ad slots:



2. The 2nd service for free members at LeadsLeap is a Link Tracker which is one of the most important tools you'll need for any online business promotion. It is necessary because otherwise you have no idea which sort of promo has positive effects on your results and where you lost time & money.

It is an advanced link tracker that offers many stats that you'd have to pay tens of dollars per month, if you were using an equivalent service from any other competitor.

3. The 3rd service is a Rotator which can be very handy if you want to promote similar products i.e. MMO products and you want to find out

How To Create A Completely Automated And Duplicatable New Member Follow-Up System

which one of the offers convert best.

Again it comes with several advanced rotation features, such as daily hit limit, traffic exclusion, unique traffic and geo targetting. I`m sure you will recognize the advantages of using a rotator for different types of promotions.

4. Ad bars is another service free members can enjoy. I am sure you already have seen hundreds of pages that use ad bars at the top or the bottom of their websites, leading visitors to different offers.

This works very similar to these Ad Bars. Free members can create 10 ad bars for 10 different pages.

My tip for our roadmap is to create ad bars for one of the online businesses, mentioned in this guide, lead visitors to a second business opportunity and start promoting the tracking link which includes your ad bar.

This way you have 2 chances for collecting commissions or a good opportunity to collect a commission and at the same time build your list, when you use the ad bar on any of your landing pages. The choice is yours. I bet you'll see how using ad bars can be a big advantage.

On the next page is an example of one of the 10 available ad bars:

How To Create A Completely Automated And Duplicatable New Member Follow-Up System



5. Another great service for free members is the LeadsLeap Page Builder.

Whether you use LeadsLeap or other autoresponder services, you need a tool to create an opt-in page. Or perhaps you need to build other pages such as download page, thank you page or review page. This is where you create one and have it hosted with LeadsLeap.

6. The next service is very interesting because next to a Link Tracker, this service it is the most important service for everybody who is running an online business. And of course I am talking about using an autoresponder!

One big part of this Roadmap To Success is the automation of everything. After setting up the system with all the provided done-for-you email series, campaigns and promotional stuff, you won't have to work many hours per day for your financial freedom.

The LeadsLeap auto-responder is run by SendSteed. Unfortunately, I have to admit that it has one disadvantage for free members. While allowing you to **collect unlimited leads**, you can only send a welcome message and up to 10 broadcasts per month to your collected leads.

This limitation means that free members cannot create unlimited follow-

How To Create A Completely Automated And Duplicatable New Member Follow-Up System

up email series, which are one of the important parts of this Roadmap to Success guide. In a few minutes, I will show you a free alternative that everybody can start with, until you earn more than enough to afford the monthly paid solution.

Just let me show you a short comparison of what you'll receive as a free member and as a paid member of LeadsLeap.

A paid membership is about \$27/month, but from time to time they make a special offer that you can upgrade for only \$19.90/month.

Just check out the image on the next page and I am sure you'll recognize that the paid membership of LeadsLeap is something you should think about as soon as you can afford it.

If you would buy all these (Pro) services from competitors you'll pay hundreds of dollars per month, compared with \$27 or even \$19.90/month. It is a real steal.

Don't you agree?

How To Create A Completely Automated And Duplicatable New Member Follow-Up System

Free vs Pro Comparison

| | FREE | PRO |
|-------------------------------------|--|---|
| Advertising | | |
| Credit ads ② | 3 | 10 |
| Pro ads ① | 0 | 10 |
| West the home of the top service of | | (No credit needed) |
| New launch ad booster ® | × | * |
| 5-Star ad booster ® | × | v |
| Ads shown in | Members Area, Blog | Members Area, Blog, PPC Ad Widget, Link Tracker, Members Emails |
| Expected traffic | Depends on your credit level and the number of Credit Ads running. | Credit Ad traffic depends on your credit level and the number of Credit Ads running. The average monthly Pro Ad traffic is 1376 as of toda Note that this is the average, updated daily. The actual traffic may be more or less. |
| Leads Network | | |
| Number of levels | 10 | 10 |
| Followers' Message ① | 1 | 1 |
| Spillover followers ③ | x | ✓ |
| Link Tracker | | |
| Tracked Links | ~ | ~ |
| Custom Path | × | • |
| Tracked Link Rotators | ✓ (Limit: 10) | v |
| Adbars | ✓ (Limit: 10) | v |
| List Manager | | |
| Number of lists | ✓ (Limit: 10) | v |
| Send Email Series ® | × | v |
| Send Broadcast ① | ✓ (Limit: 10/month) | ▽ |
| Recurring Broadcast ① | × | v |
| Subtle Verification ③ | × | ~ |
| Page Builder | | |
| Pages | ✓ (Limit: 10) | V |
| Custom Path | × | • |
| PopupXpert Opt-in Generator | | |
| Opt-in form | ✓ (Limit: 10) | V |
| Social Review | | |
| Can submit reviews? | × | ~ |
| Affiliate link rotation ratio ① | 1:5 | 4:5 |
| Top recommendations booster ③ | × | ✓ |
| Newsletter booster ③ | × | ¥ |
| Earning Ability | | |
| Credit encashment ③ | ✓ | ~ |
| PPC Earnings ⑦ | ~ | ✓ |
| Daily Active Bonus ① | 5% | 10% |
| | 15.69 | |

How To Create A Completely Automated And Duplicatable New Member Follow-Up System

To sweeten the deal I have something very special for you if you decide to upgrade to the LeadsLeap Pro membership:

LeadsLeap Pro allows to integrate unlimited email series for unlimited subscribers and they offer the feature "share code" as well like AWeber does.

How To Create A Completely Automated And Duplicatable New Member Follow-Up System

Now let me show you the free alternative to the LeadsLeap auto-responder.

It is the market leader for auto-responder services called <u>AWeber</u>. It offers a free account for your first 500 subscribers, which is enough to start with.

When you calculate that each subscriber is worth \$1 per month, then you can see that it allows you to start with this roadmap until you earn enough to afford using their paid service. Or alternatively upgrading your LeadsLeap account to PRO membership which allows unlimited everything, unlimited subscribers, unlimited follow-up email series, broadcasts etc. for as little as \$27/month.

The next advantage of AWeber (and LeadsLeap Pro) is that you can import up to 30 done-for-you, high-converting emails for the business system #1, I`ll be explaining in a few seconds.

OK now let us leave LeadsLeap and the AWeber auto-responder alternative and go on with the first online business system that works best using the strategy inside this Roadmap to Success guide. It is called...

How To Create A Completely Automated And Duplicatable New Member Follow-Up System

List Infinity

List Infinity is a viral marketing program. Members are required to build an email list using solo ad traffic and promote List Infinity itself to random audiences. You can sign up for free to learn a few marketing tricks.

As soon as you become a paid member, you'll also become eligible to earn a commission as an affiliate. Your aim is to promote List Infinity;

- On Facebook (free) or
- Using solo ads (as much cost as your budget allows).

The paid membership includes lead capture pages and web hosting, email swipe copy, the follow-up email sequence, and relevant training. On top of your one-time membership fee. I recommend using AWeber to make this system work.



If you're not interested in becoming a paid member but already have <u>AWeber</u> and know how to edit campaign emails, you can import List Infinity's follow-up email sequence, edit the link and use it for something else (promote other products.)

How To Create A Completely Automated And Duplicatable New Member Follow-Up System

Two paid options are available;

- A one-time fee of \$10 to become a starter level, or
- A one-time fee of \$125 (\$100 plus \$25 admin fee) to become a Prolevel.

The main difference between the two is the affiliate commission. List Infinity pays a 100% commission and this is how it works:

- If you are a Pro member and successfully get someone to become a Pro member, you'll receive \$100.
- But if you are a Starter member and get someone to become a Promember, you'll only receive \$10. It's not clear if the rest (\$90) will be passed up to one of your uplines who is a Promember.
- But if you are a Pro member and your referral who is a free member gets someone to become a Starter or Pro member, the commission (\$10 or \$100 respectively) will automatically be paid to you, as a free member is not entitled to receiving commissions.

When you promote List Infinity, you have an option to choose from their great looking capture/squeeze pages.. like these and more:



So not only you build your list along the way, but if you upgrade you can earn quite good commissions!

How To Create A Completely Automated And Duplicatable New Member Follow-Up System

My LeadGen Secret

You already have one service, which allows you to promote your online businesses by using LeadsLeap. We talked about that earlier.

Now with <u>MyLeadGenSecret</u> here comes the powerhouse of advertising for any of your businesses since you'll get 100 fresh leads added to your account each and every day and if you refer only 1 other person to MLGS the number of leads you'll get per day will <u>increase to 200 leads per day</u>.

That's a total of 6.000 leads per month who will see your daily promotion for any sort of business and after your 2nd month you'll have 12.000 leads etc.!!!

Your main goal should be to refer at least one person to MLGS that your daily leads will increase to 200 leads per day. Even when you are heavily promoting MLGS from the beginning I'll show you in a few minutes a few more techniques how you can promote any other business the same time.

The daily number of leads will increase day by day which means you start with 100 fresh (1-3 day "old") leads, which are people who signed up for more information about business opportunities, make money methods etc. On day 2 you have 200 people you can send your promotion to, on the 3rd day you'll have 300 people etc.

As you can see the total number will increase each day, which means the longer you are a member the more people your promotion will reach. It should be clear that at the beginning you won't see success very quickly but

How To Create A Completely Automated And Duplicatable New Member Follow-Up System

remember for the low monthly fee, compared to solo ads or any other paid advertising method, there is no other way of advertising for that low fee.

In the beginning of your MLGS journey you need a bit patience but this pays off very quickly the more your amount of daily leads increases.

MLGS not only allows you to send out your promotions for collecting commissions and increase your revenue, it also offers you a nice commission structure 5 levels deep.

- \$ Level 1: \$5 per month for every referral
- \$ Level 2: \$4 per month for every referral
- \$ Level 3: \$3 per month for every referral
- \$ Level 4: \$2 per month for every referral
- \$ Level 5: \$1 per month for every referral

It should be clear that this can sum up very quickly to a huge additional commission when you refer people to MLGS, who become your level 1 referral and they refer other people to MLGS and those ones do the same. Level 2-5 is simple passive income revenue for you.

For this reason you should always do your best to help your referred people to become successful with MLGS. That's why I created this brandable guide and why I provide my referred people a huge arsenal of done-for-you promotion material, swipe emails they can use for their own promotion, and anything else that makes their life easier for achieving quick success with MLGS.

How To Create A Completely Automated And Duplicatable New Member Follow-Up System

When you follow the roadmap in this guide and use the techniques I'll show you in a few minutes, there is nothing that can stop you from generating a huge monthly income that will allow you to quit your day job and never look back to your 9-5 job.

OK now let us come to the most important part of this guide after I've shown you the main tools you'll need for running this fully automated business system.

It took me endless hours to track and write down which techniques work best while promoting anything using the MLGS system and now I'll share them with you to save you time and frustrations.

It is rare to find marketers who are willing to share their true secrets about the tools they use, how to use them, and exactly what to do to achieve and increase their success. With MLGS it is different, because there are several huge communities (FB groups) of thousands of people who share their results, give tips and answer questions to other MLGS members. We are all like a big family with one common goal in mind.

"How To Become Wealthy As Quickly As Possible!"

How To Create A Completely Automated And Duplicatable New Member Follow-Up System

Secret Techniques and Strategies

Before you do anything else and start promoting something, you should take the time and prepare the links for the business opportunities. Become familiar with everything and get organized, so that you don't waste time in the future searching for this or that.

The most overlooked task is tracking your links.

If you don't track your links you'll stay in the fog and never know exactly which technique brought you successful results and which is a waste of time and money.

MLGS offers a way to track your links but only for your MLGS links. You will quickly recognize that we not only want to promote MLGS, but also several other products and business opportunities. To do this we can use the Link Tracking tool, which comes with your free LeadsLeap account I mentioned at the beginning of this guide.

The tracking code which is built into MLGS, works the following way. Let's say any of your 4 different MLGS affiliate links looks like

https://www.myleadgensecret.com/?rid=123456789

Adding the following code at the end of the number will be your tracking code.

&src=XXXXXX

How To Create A Completely Automated And Duplicatable New Member Follow-Up System

Now you can replace the XXXXXX with anything you can imagine that makes your life easier and let's you quickly see where your success is coming from.

For example a good tracking code would look like

https://www.myleadgensecret.com/?rid=123456789&src=MLGS

I use this code so that I can recognize when people join MLGS from my promotion inside the MyLeadGenSecrets mailing system and not from my promotions in Facebook groups, in blog posts, Youtube channel or whatever.

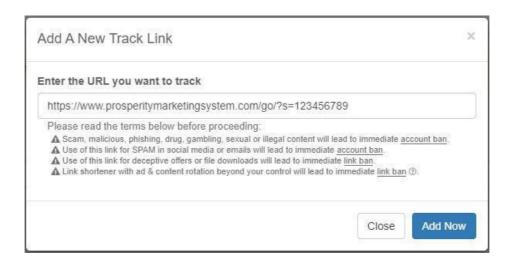
Of course you can change that tracking code in any way you like i.e. replace MLGS with MLGSfbgroups or with MLGSyoutube or MLGSblogpost.

Everything after the "=" will be your tracking code and let you know where your referred person came from.

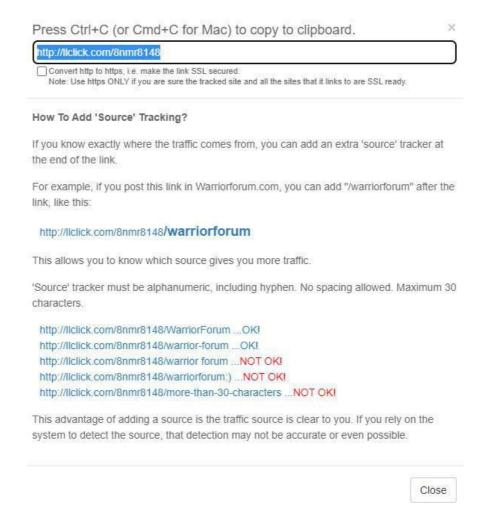
As I mentioned before, this is the way you can track your promotion for MLGS. But what if you want to promote Prosperity Marketing System, LeadsLeap or any other business opportunity?

You'll use the tracking tool from LeadsLeap, which works very similar. In my example on the next page I'll show you how I setup a tracking link for Prosperity Marketing System.

How To Create A Completely Automated And Duplicatable New Member Follow-Up System



At the end you'll see a page that looks similar to this one, which explains very nicely how you can customize your tracking link so that you can use the link for many different promotions:



How To Create A Completely Automated And Duplicatable New Member Follow-Up System

As I mentioned in the beginning of the guide LeadsLeap has much more to offer than simple link tracking, which allows you to monetize your link in multiple ways.

LeadsLeap offers Ad Bars, which can be used in combination with your tracking link. This way you can promote 2 businesses with 1 link or promote one business and 1 lead capture page for building your email list.

The only limit is your imagination. Check the screenshot below where I promote 2 businesses at the same time, 1 business inside the ad bar at the top of the page and the second business by showing up the website using my affiliate link:



How To Create A Completely Automated And Duplicatable New Member Follow-Up System

Can you imagine how profitable it could be if you create such a tracking link and use it in any of the hundreds of Facebook groups reaching millions of people?

Note: The available Facebook groups which allow promotion you can download by <u>clicking this link</u>.

I don't want to repeat myself. For that reason please read the part about LeadsLeap again at the beginning of this guide, to see the huge advantage for using it for your online business with all of its available features.

Ok, this should be enough about tracking links. Let's go on with showing you some more secret techniques on how you should create your promotion emails and what's the best way to promote multiple business opportunities in every promotion.

More Secret Techniques And Strategies

There are hundreds of done-for-you swipe emails you can use for promoting MyLeadGenSecrets provided by me or most of the marketers who refer you to MLGS. You even receive them by joining the private Facebook group, but this is only step #1 for preparing your promotion.

Step #2 will be to optimize your emails for the highest conversion rate and multiple ways of income within the same email. This is what I'll show you right

How To Create A Completely Automated And Duplicatable New Member Follow-Up System

now. The screenshot below shows an example of what an optimized email promotion will look like, and below the image I will explain any part of the optimization.

Seriously, {!firstname_fix}...

- If you can click a button to SORT
- If you can copy & paste a few lines of text
- If you can click another button to SEND


... you **CAN DO everything** you need to do to start making a few ex.tra dollars THIS WEEK. Maybe even overnight.

Note: This is a fully automated business system. No additional charges required!

Seriously. It really just does NOT get much easier than this to start getting paid:

Click Here to Learn More

Bless and be blessed,



P.S. Want to find out the <u>best combo (motor & fuel)</u> for running a successful online business as I do. Above you'll find the fuel and below you can read everything about the motor. A++ Start Your Successful Online Business Using This Combo

P.P.S. When you get started, I'll help you.

Contact me with any questions at yourname@gmail.com

How To Create A Completely Automated And Duplicatable New Member Follow-Up System

When you check out the example email you'll see that I used underline for important phrases and sometimes I made some words bold. The screenshot isn't showing it correctly but you always should make your links in bold as well that the readers will focus first on what the links will tell them.

Next you should use an image in your signature. If you are shy and don't want to use a photo of yourself, you also can create an image, showing a logo of your business name or only the business name and possibly the URL/email of your support.

Inside the example signature image you see the dimensions you should use for the image but there is no problem if your image is a bit bigger or smaller.

Now let me tell you the secret why you should use an image in your signature. This gives you the opportunity to add an additional link hidden behind that image for monetization. You won't believe how many prospects will click that image and if the page you'll redirect them to is interesting to them you collect another commission. Isn't that nice? ;-)

Note: You always should open any clickable link in a new window. This can be easily done inside the mailing editor.

Another tip from me is that you always use a p.s. containing another promotion for a different business opportunity. There are plenty of examples available for each business system, which I mentioned earlier. At the end of this guide I will show you some more business opportunities, which convert very well when you promote them using MLGS.

How To Create A Completely Automated And Duplicatable New Member Follow-Up System

When you check out the email promo example you can see that I used 3 promo links (main content, signature image and p.s.). If you use the ad bar feature from LeadsLeap you'd end up with 6 different ways to monetize your links and that alone from one promo email. Doesn't it sound fantastic?

In my example screenshot I also show you in my P.P.S. that I often use an email address that readers can contact me personally. This is a very good idea to implement, because as soon as someone contacts you personally you already have a relationship to that person and you can recommend anything, give a gift or whatever. This person is no longer a cold email for you.

If you don't know what a cold email is let me explain it below, but first you should know that the daily fresh leads you'll receive as member of MLGS are all cold leads. This means they didn't signup for any email on <u>your</u> website or <u>your</u> signup form anywhere else. They signed up on websites from huge advertising companies asking for more information about specific topics, which are those people we are looking for.

Cold email gets a bad wrap, it really does. The truth is plenty of people make their living on cold email alone.

Let me define what I am talking about when I say "cold email."

"Cold Email" – any email sent to a potential client that doesn't have an existing connection/relationship with you

If you were to send someone you've never had any contact with before an email you found through a publicly available email address, that's a cold email.

If you were to email someone you've never met, asking for feedback on a youtube video, that's a cold email too.

The first problem with doing cold email is that many people go about it the wrong way.

How To Create A Completely Automated And Duplicatable New Member Follow-Up System

Another problem is unrealistic expectations. We'll get to that later on, but first, let's talk about doing it the wrong way vs. the right way.

By including the following in your email you will raise your chances of success with cold emails:

- 1. Your actual name (not some fake name)
- 2. A conversation starter
- 3. Some degree of personalized content
- 4. A specific request
- 5. Your contact info

Sending a cold email should feel like a personal conversation. It's like a cold call, but less intrusive. Your goal with cold email is to get them on your warm organic list, not to sell them anything.

Cold email is not spam. Think about this:

- * Spam uses fake names all the time.
- * Spam is not big on including contact information.
- * Spam is very generic in nature as though meant for thousands of people.
- * Spam is done for commercial intent 99 percent of the time

For this reason your main goal should always be:

- 1. build trust with the people behind the leads you'll receive from MLGS
- 2. that they buy anything you promote to them and best of all...
- 3. that they signup at any webpage owned by you so that you can personally followup with them.

How To Create A Completely Automated And Duplicatable New Member Follow-Up System

If you're thinking "OMG, but I have no idea what I should write about in my followup emails" using AWeber or LeadsLeap (Pro version) you can find a resource at the end of this guide, which will end all of your headaches.

OK, now let me give you a few organizing tips for running this automated business system...

When you send out an email using the MLGS system, each email will be stored in the system that you can use it later again after about 14-21 days when your number of leads increased.

I always store the sent emails at my computer before I send them out by clicking the "source code" button and then storing the code inside a text file. This way you have the complete email with all its formatting handy if you need to change anything.

What I also do is that I always reset my stats at LeadsLeap before I start a new promotion at MLGS, but before I reset the stats I create a screenshot of the stats. This way I always have the exact stats about how good/bad a promo email converted plus I can use the screenshots for any future case study I possibly launch or share with my list.

What else I store at my computer are screenshots I create while clicking through the 10-15 websites for collecting ad credits at LeadsLeap. These screenshots are from landing pages or ad texts which impressed me. This way I built up a huge swipe resource for new ideas when I want to create new great-looking landing pages or when I want to create new ad texts.

How To Create A Completely Automated And Duplicatable New Member Follow-Up System

That's all it takes to run your fully automated business system. Follow the simple steps described in this guide and you'll quickly find financial freedom is soon knocking at your door.

To make each step as easy as possible just read the Fast Action Guide, which comes with this ebook and then follow the optimization techniques and strategies shown in this ebook.

RESOURCES

eCash Boost

The easiest system that pays \$300+ instant payments everyday!... posting "pre-written" ads on social media. The good news is that this doesn't require spamming social media, chatbots, expensive methods, making videos time consuming methods, Bing ads, Facebook ads, Google ads.

MyLeadGenSecrets (MLGS)

Another business program which provides 100-200 daily, fresh leads, a 5-level deep recurring commission structure and an email broadcasting system for sending out your promotion on a daily base to your new leads.

How To Create A Completely Automated And Duplicatable New Member Follow-Up System

LeadsLeap

This is like a 6-in-1 tool offering 6 important services i.e. Advertising, Link Tracker, Rotators, Ad Bars, Page Builder, Email Marketing (SendSteed).

<u>AWeber</u>

It is the market leader for auto-responder services. It offers a free account for your first 500 subscribers which is enough to start with.

Note: AWeber doesn't allow to promote MLGS in their system! If you break their rule it could happen that they shut down your account. There is a simple work-around by using the LeadsLeap autoresponder service (Pro account only) or use the next resource for a low one-time payment.

NEO Mail

This is a new autoresponder service using its own SMTP like AWeber. It allows you to import all of your leads, which come from MLGS that you can contact them outside of the MLGS system as well! By using this system in combination with the next resource below, you'll be able to run your own newsletter, build a relationship with your subscribers and promote anything at any time to your regular subscribers.

Guru In Minutes

If you have problems with setting up your autoresponder, web host, writing emails, follow-ups, SMTP, FTP, etc. this is the biggest set of video tutorials that will teach you just about anything related to Internet or Affiliate marketing!

How To Create A Completely Automated And Duplicatable New Member Follow-Up System

Now I'll show you some programs other MLGS members promote very successfully:

PaidOnlineWritingJobs (Clickbank)

One of the best paying product in the "E-Business & E-Marketing" section providing a huge arsenal of promotion material.

WriteAppReviews (Clickbank)

One of the best paying product in the "E-Business & E-Marketing" section providing a huge arsenal of promotion material.

<u>Instant Profits Club</u> (Warrior+ internal affiliate program, free to join)

High converting, great product offers free membership access with several upsells earning you 50% commission on all upsells up to \$275 per customer.